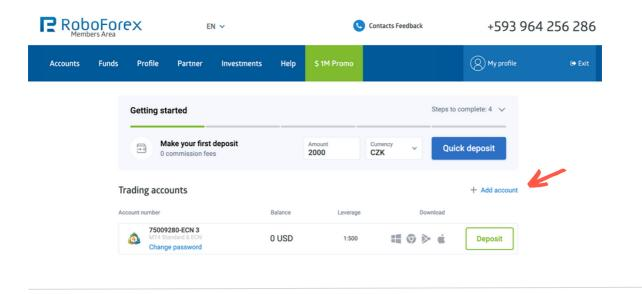
## **ENIGMA EASY**

# Creating a trading account



#### 1. STEP

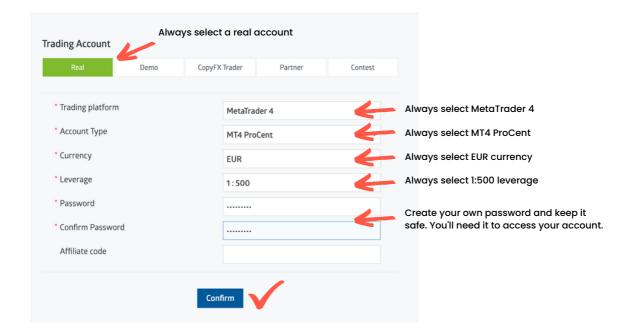
On the main page of your Members area, click on "Add account". Creating a new account is only possible after successful verification of your documents.



## 2. STEP

You will then set the trading account parameters in the form as instructed.

**ATTENTION**: this step is very **important**, without the correct settings you will **not be able** to connect to the strategy. Enigma Easy and Enigma Profi have **different account settings**.



# **ENIGMA EASY**

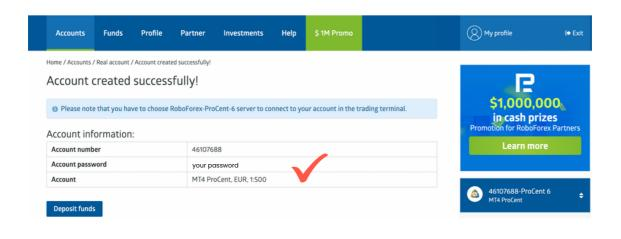
# Creating a trading account

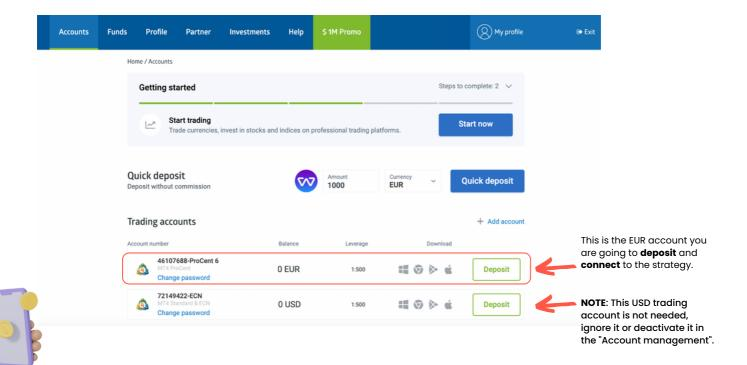


#### 3. STEP

Your **new EUR trading account** will then be created and you will find it on the main page of your Members area.

Just below it you will also see a very similar account in **USD currency**, which is always created automatically upon registration. You will **not need or use this USD account**.





### 4. STEP

You are now ready to deposit funds into your newly created trading account.